INCREASING EQUITY AT THE WORKPLACE

ORIENTATION AND ONBOARDING SYSTEM TOOLKIT



OVERVIEW:
EMPLOYMENT SYSTEMS AND
LEVERS FOR CHANGE



Directors

Marcie Pitt-Catsouphes, PhD Samuel L. Bradley, Jr., DSW Kathleen Christensen, PhD

Work Equity is an initiative of the Center for Social Innovation at the md lege School of Social Work. www.bc.edu/workequity

Questions?
Please contact us at workequity@bc.edu

Work Equity is grateful for funding received from WorkRise for the National Study of Workplace Equity. We are also appreciative of our partnership with SHRM and its support of this study. To read more about this study, go to: https://www.bc.edu/content/bc-web/schools/ssw/sites/center-for-social-innovation/projects/the-national-study-of-workplace-equity.html

Introduction to Our Approach: Employment Systems and Levers for Change

Work Equity at md lege has prepared toolkits to help employers strengthen the equity of employment systems at the workplace.

As indicated in Figure 1, we have selected 10 employment systems for equity assessments. This Toolkit focuses on the equity of the **Orientation and Onboarding System**.

Orientation and onboarding refer to:

• the ways that new employees are welcomed to the organization, receive information about how the organization functions on a day-to-day basis, and are introduced to others who work for the organization.

We recognize that your organization has access to seven mechanisms that have the potential to address some of the root causes of inequities embedded in your organization's employment systems. We refer to these mechanisms as **Levers for Change**. (See Figure 1.)




Figure 1: Employment Systems and Levers for Change

We coide Le \square e f Chage be die e a ha gaiai ca eghe he e i f O ie ai ad O badig S e .

We use the following de nitions of the Levers for Change:

Policies

Formal (typically written) policies that establish expectations for various processes, including the equity of employment systems, such as policies that govern recruitment and hiring.

-- Practices

Written or unwritten speciation of steps used to complete tasks, including activities that could a ect the equity of employment systems, such as "best practices" related to the supervision of employees.

Plan

Planning and Evaluation

Planning, data collection and

interpretation of information related to the equity of employment systems, such as conducting "audits" of compensation.



Assignment of Roles and Accountabilities

Designation of one (or more) person(s) who is accountable for Diversity-Equity-Inclusion (DEI) activities related to the equity of one (or more) employment system(s), such as the selection of an HR person to assess the equity of annual employee performances.



Values and principles espoused by the organization, including values related to Diversity-Equity-Inclusion, such as statements by top managers about the importance of workforce diversity for innovation.

Workplace Climate

Employees' sense of their everyday work experiences, particularly experiences that a ect perceptions of inclusion (that is, a sense of: belonging to the organization, being treated with respect, etc.), such as being invited to o er opinions about decisions that a ect employees' jobs.



Communications

Access to information, including information about the equity of employment systems, such as information about possible promotion opportunities.

We will re-visit the Levers for Change for the Orientation and Onboarding System in Steps 3 and 4 of this Toolkit.

Steps of Your Orientation and Onboarding System Equity Initiative

The Orientation and Onboarding System Equity Toolkit is organized into 5 steps. (See Figure 2.)




Figure 2: Steps in the Orientation and Onboarding System Toolkit

Each of the steps in the Toolkit re ects a design thinking process:

- gathering information about equity issues and opportunities (Step 1: Take the Audit),
- gaining insight about possible root causes of inequities (Step 2: Benchmark),
- getting deeper understanding of employees' experiences (Step 3: Consider Variations in Equity),
- brainstorming and re ning ideas for innovation in your Orientation and Onboarding System (Step 4: Generate Ideas for Innovation), and
- pilot testing (Step 5: Implement Innovations).

Roles and Responsibilities for Your Equity Assessment

It is possible that one person – for example, a department manager – might decide to work on some or all the 5 steps of the Toolkit as a way to:

- 1. systematically think about the equity of the Orientation and Onboarding System, and
- 2. get ready to share ideas about the equity of Orientation and Onboarding System and garner the support of top leaders of the organization.

However, organizations that want to make (or renew) a commitment to innovations in DEI will probably nd it important to engage a group of people (possibly from di erent areas of the organization) in each of the Toolkit activities.

Your organization should make decisions about assigning the following roles and responsibilities:

- Leader(s) of Your Orientation and Onboarding System Equity Initiative: Typically, the Leader will:
 - (1) invite/select people to participate in the Orientation and Onboarding System Equity Initiative,
 - (2) manage the project (for example, scheduling meetings and preparing materials),
 - (3) monitor progress with the ve steps in the Toolkit, and
 - (4) ensure that communications related to the Equity Initiative are prepared and distributed to the appropriate audiences.
- Members of Your Equity Initiative Committee: The Leader(s) of the your Equity Initiative might decide to invite the members of an existing committee (such as a Diversity-Equity-Inclusion Committee) to participate in the Equity Initiative. In some situations, however, it might be necessary for the Leader(s) to expand the membership of an existing committee or to form an entirely new task force or committee. The members of the committee should have diverse perspectives and experiences that could be relevant to the work.
- Stakeholders in Your Equity Initiative: The Leader(s) of your Equity Initiative might want to periodically consult with and/or get feedback from employees at the organization who are not o cially on the Equity Initiative Committee. For example, supervisors might have interesting perspectives about the strengths and weaknesses of di erent aspects of the organization's Orientation and Onboarding System.
- Top Managers at Your Organization: It will be the responsibility of top managers to communicate their support for the Orientation and Onboarding System Equity Initiative and to articulate how equity at the workplace aligns with key business goals and strategies.

The Process

Organizations might complete the ve steps over several months.

Directions:

The Equity Initiative Leader can use Worksheet #1 (next page) to clarify target dates for the completion of each step. This worksheet should be reviewed by the Equity Initiative Committee and adjustments should be made, as needed.

Go to next page for Worksheet #1

Orientation and Onboarding System Toolkit Worksheet #1

Sample Workplan for Completing Tasks for the Orientation and Onboarding System Toolkit

Step/ Task	People Involved/Responsible	Target Date for Completion
Form the Orientation and Onboarding System Equity Initiative Committee		
Prepare a letter/email inviting employees to join the Orientation and Onboarding System Equity Initiative.		
Con rm the membership of the Orientation and Onboarding System Equity Initiative Committee.		
Step 1: Take the Audit		
Distribute questions to people who will take survey. (Worksheet #2)		
Aggregate the responses. (Worksheet #3)		
Step 2: Benchmark		
Copy average scores onto Worksheet. (Worksheet #4)		
Compare your organization's scores to data from the National Study of Workplace Equity. (Worksheet #5)		
Discuss the results of your benchmarking with the Equity Initiative Committee.		
Step 3: Consider Variations in Equity		
Convene a meeting of the Equity Initiative Committee to discuss Worksheet #6.		
Step 4: Generate Ideas for Innovation		
Convene a meeting(s) to generate ideas for innovation.		
Determine strengths of Levers for Change. (Worksheet #7)		
Consider innovations in Levers for Change in the Orientation and Onboarding System. (Worksheet #8)		
Consider ideas for orientation and onboarding practice innovations. (Worksheet #9)		
Prioritize ideas for innovation in the Orientation and Onboarding System. (Worksheet #10)		
Step 5: Implement Innovations		
Specify metrics to measure possible change associated with the pilot of innovation. (Worksheet #11)		
Consider impact of orientation and onboarding innovation on other Levers for Change. (Worksheet #12)		
Implement pilot.		
Monitor implementation process.		
Convene meeting to consider possible implications for the equity of other employment systems.		
Communicate outcomes associated with pilot. (Worksheet #13)		

Go to Step 1 of the Orientation and Onboarding System Toolkit: Take the Audit.




Figure 3: Step 1 of the Orientation and Onboarding System Toolkit