
## INCREA ING EQ I A HE ORKPLACE


A A




EP: AKE HEA DI

(11)

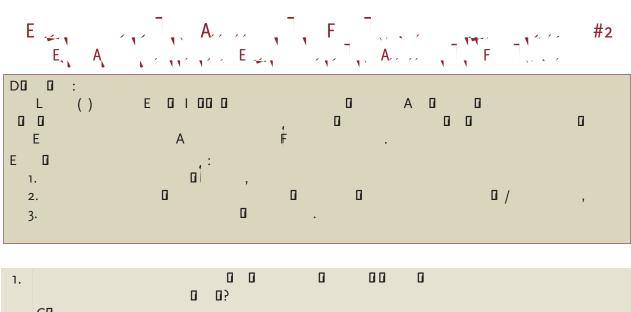
## THE PETITIES AND LOS

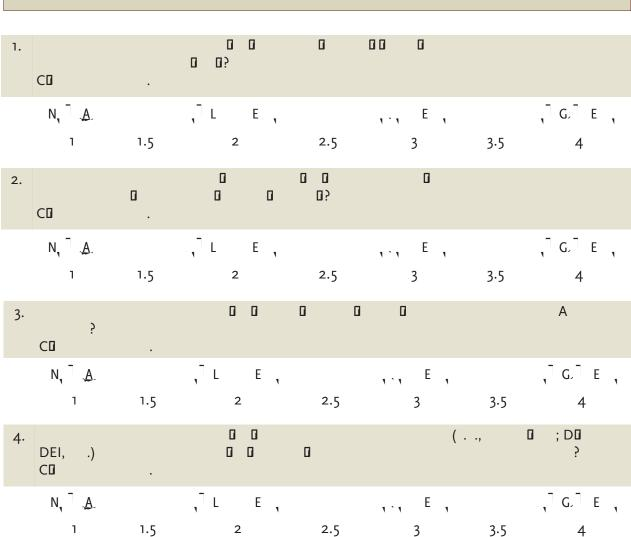


md College | School of Social Work | Work Equity



Task 1: Respond to Questions about the Equity of the Employee Performance Assessment and Feedback System





5.	0	; C0	0 0 0	DEI 0 00 0	0 0	0	0
	N, 7. <u>A</u> .	1.5	2 E	2.5	3	. ,	ЛЕ, 4
		,		,		3 3	'
6.	0	0	0 0	; C0		<u> </u>	0
	N, \( \bullet \alpha \).		, L E	1	Ε,	, G.	. ∃ E ,
	1	1.5	2	2.5	3	3.5	4
7.	CII		0 0	0	;	0	0
	N, - A.		L E	1	Ε,	,	, Ε ,
	1	1.5	2	2.5	3	3.5	4

C 

## Task 2: Calculate the Means





\ ^ \t\	A, A	A, A	Ε	.,,	# //11 2 (B 4 (I	k) .
4. 11. 7 (, 1, 1, 1, 1, 1, 1, 1, 1, 1, 1, 1, 1, 1,						
5. 11. 7 1 7 1 7 11. 1 7 11. 1 7 1 1 1 1						
7. 11. ]						



